
# FINAL Consolidated Annual Performance and Evaluation Report (CAPER)



FY 2017-2018
Alameda County
HOME Consortium
September 2018

## **CR-05 - Goals and Outcomes**

# Progress the jurisdiction has made in carrying out its strategic plan and its action plan. 91.520(a)

CDBG funding represents a very small percentage of the resources mobilized by the City to realize the achievements outlined in the FY 2017-2018 CAPER. The City's achievements over the past year include the following general highlights:

- Provided assistance to over 7,400 residents with a wide scope and variety of activities through the Housing and Human Services Grant (HHSG) program.
- Continued to process the sale or resale of several below-market priced homes to first-time buyers through the Pleasanton Homeownership Assistance Program and continued to offer a Down Payment Assistance program through Hello Housing, the City's homebuyer assistance program administrator.
- Continued to provide a range of housing counseling and home buyer education services to current and prospective residents through the non-profit ECHO Housing.
- Developed new collaborations with the faith-based community through CityServe of the Tri-Valley to expand efforts to coordinate human services among the government, nonprofit, and faith-based sectors.

# Comparison of the proposed versus actual outcomes for each outcome measure submitted with the consolidated plan and explain, if applicable, why progress was not made toward meeting goals and objectives. 91.520(g)

Goal	Category	Source / Amount	Indicator	Unit of Measure	Expected  - Strategic Plan	Actual – Strategic Plan	Percent Complete	Expected  - Program Year	Actual – Program Year	Percent Complete
Address Emerging Community Needs	Public Services	CDBG: \$59,922	Public service activities other than Low/Moderate Income Housing Benefit	Persons Assisted	500	0	0.00%	50	0	0.00%
Affordable Rental Housing	Affordable Housing	CDBG: \$	Rental units constructed	Household Housing Unit	50	0	0.00%	20	0	0.00%
First Time Homebuyer	Affordable Housing	CDBG: \$	Direct Financial Assistance to Homebuyers	Households Assisted	20	0	0.00%	5	1	20.00%
Homelessness Prevention	Homeless	CDBG: \$	Public service activities for Low/Moderate Income Housing Benefit	Households Assisted	50	0	0.00%			
Homeless Prevention	Homeless	CDBG: \$	Homeless Prevention	Persons Assisted	0	0	0.00	20	0	0.00%
Improve Opportunities for Seniors	Senior Services	CDBG: \$130,000	Public service activities other than Low/Moderate Income Housing Benefit	Persons Assisted	500	0	0.00%	968	2,082	215.08%
Improve Opportunities for Youth	Youth Services	CDBG: \$	Public service activities other than Low/Moderate Income Housing Benefit	Persons Assisted	100	0	0.00%	50	0	0.00%
Improve Public Service Support	Non-Homeless Special Needs	CDBG: \$265,000	Public service activities other than Low/Moderate Income Housing Benefit	Persons Assisted	500	0	0.00%	485	0	0.00%
Improved Health Care Access	Non-Homeless Special Needs	CDBG: \$500,000	Public service activities other than Low/Moderate Income Housing Benefit	Persons Assisted	10,000	0	0.00%	3,100	3,195	103.06%
Preservation - Owner	Affordable Housing	CDBG: \$	Rental units rehabilitated	Household Housing Unit	50	0	0.00%			
Preservation - Owner	Affordable Housing	CDBG: \$	Homeowner Housing Rehabilitation	Household Housing Unit	0	0	0.00%	10	1	10.00%

Preservation - Rental	Affordable Housing	CDBG: \$	Rental units rehabilitated	Household Housing Unit	50	0	0.00%	10	0	0.00%
Promote Economic Development Opportunities	Non-Housing Community Development	CDBG: \$	Businesses assisted	Businesses Assisted	5	0	0.00%	1	0	0.00%
Reduction of Housing Discrimination	Fair housing	CDBG: \$	Public service activities for Low/Moderate Income Housing Benefit	Households Assisted	100	0	0.00%	20	6	30.00%
Service Enriched Housing	Affordable Housing	CDBG: \$	Rental units constructed	Household Assisted	0	0	0.00%	10	0	0.00%
Service Enriched Housing	Affordable Housing	CDBG: \$	Rental units constructed	Household Housing Unit	20	0	0.00%	0	0	0.00%

Table 1 - Accomplishments – Program Year & Strategic Plan to Date

Assess how the jurisdiction's use of funds, particularly CDBG, addresses the priorities and specific objectives identified in the plan, giving special attention to the highest priority activities identified.

The City is not able to address every one of the priorities and objectives in its 5-year Consolidated Plan every year due to limitations in funding combined with changes in local conditions and needs from year to year. In recent years, two of the City's CDBG-funded projects met several of the priorities included in its Con Plan:

City "Section 108" Loan Repayment for the Axis Community Health Clinic expansion project (\$20,062 in FY 2017-2018), per HUD's 20-year repayment schedule:

- Priority 5: Maintain, improve and expand (as needed) the capacity of housing, shelter and services
  for homeless individuals and families including integrated healthcare, employment services and
  other supportive services.
- Priority 6: Maintain and expand activities designed to prevent those currently housed from becoming homeless.
- Priority 7: Build on inter-jurisdictional cooperation to achieve housing and homeless needs.

City's Housing Rehabilitation Program:

- Priority 2: Preserve existing affordable rental and ownership housing households at or below 80% of Area Median Income (AMI).
- Priority 8: Increase the availability of service-enriched housing for persons with special needs.

Other CDBG-funded projects addressed key community needs related to the provision of public services:

- Open Heart Kitchen Senior Meals Program: \$40,500 (Priority 9: Improve opportunities for seniors.)
- Hope Hospice, Inc. Unified Communications Phone System: \$15,000 (Priority 7: Improved healt care access.)
- Tri-Valley Haven Capital Improvements Project (Solar Panels Installation): \$140,458 (Priority 5: Homeless prevention.)

Con Plan priorities that were not addressed using CDBG funds (due to the low amount of CDBG funding received by the City) were addressed using local funds.

# CR-10 - Racial and Ethnic composition of families assisted

Describe the families assisted (including the racial and ethnic status of families assisted). 91.520(a)

	CDBG
White	770
Black or African American	6
Asian	192
American Indian or American Native	6
Native Hawaiian or Other Pacific Islander	8
Total	982
Hispanic	170
Not Hispanic	812

Table 2 – Table of assistance to racial and ethnic populations by source of funds

#### **Narrative**

The City's accomplishments in terms of households and persons assisted are summarized in the attached Table P-2b. The demographics in the table include all of the projects that were funded in FY2017-2018 through the City's Housing and Human Services Grant (HHSG) program, which is funded with CDBG as well as several local funding sources.

Only those served by the following CDBG-funded activities are reported in the demographic figures in Table 2 above:

- Hope Hospice's Unified Communications Phone System project
- Open Heart Kitchen's Senior Meals Program

While none of the City's housing and community development programs during the program period were targeted to specific ethnic groups, the trends for assistance by ethnicity were generally reflective of the City's ethnic makeup. In addition, most of the households and persons assisted during FY2016-2017 were considered to meet National Affordable Housing Act Section 215 goals.

# CR-15 - Resources and Investments 91.520(a)

# Identify the resources made available

Source of Funds	Source	Resources Made Available	Amount Expended During Program Year		
CDBG	Public – federal	\$284,763	\$129,562		
HOME	Reported by Alameda County HCD				

Table 3 - Resources Made Available

#### **Narrative**

A summary of the allocation and use of CDBG funds and related resources made available during the program period through the City's Housing and Human Services Grant (HHSG) program is found in Table P-1. CDBG funds represent a relatively small component of City resources used to realize the achievements outlined in the FY 2017-2018 CAPER.

A larger amount of local resources (and leveraged funds) have been made available and utilized to addressed Con Plan and Action Plan priorities over the past several years including:

- \$13.75 million in City funds for the Kottinger Gardens project that will replace 90 units of senior rental housing built in the late 1960's with a new 185-unit development with rents at very low and extremely low income levels. Phase 1, which consists of 131 units, is currently under construction with a projected construction completion in Fall 2017.
- Land (\$6.8 million value) for the future Kottinger Gardens development referenced above.
- Nearly \$8 million in City funds to assist the construction of eight rental apartment developments that included over 650 units at rents affordable to low income households.
- Approximately \$3 million in City funds in the form of subsidies provided to several projects that included over 90 homes sold at below-market prices to low and moderate income households.
- City-owned land valued at approximately \$3.5 million for the construction of a 105-unit assisted living facility that included 31 units at rates affordable to very low and extremely low income seniors requiring assisted living services.
- Approximately \$200,000 annually for the City's Housing Rehabilitation Program, including CDBG, HOME, as well as local funds.
- Approximately \$50,000 per year in City funds for housing counseling and tenant-landlord services for Pleasanton residents through a contract with ECHO Housing.

# Identify the geographic distribution and location of investments

Target Area	Planned Percentage of Allocation	Actual Percentage of Allocation	Narrative Description
Citywide	100	100	

Table 4 – Identify the geographic distribution and location of investments

#### **Narrative**

The majority of the City's CDBG-funded activities in FY 2014 were not tied to one specific geographic area (i.e., the services were targeted to any residents regardless of residence location). Funds that were tied to a specific geographic location are summarized below:

- Axis Community Health's new clinic will be located at 5925 West Las Positas Blvd. in north Pleasanton. Axis currently provides services through its existing main clinic located at 4361 Railroad Avenue in downtown Pleasanton.
- Open Heart Kitchen provideds its lunchtime senior congregate meal program through the Pleasanton Senior Center located at 5353 Sunol Blvd. in south Pleasanton and its evening senior congregate meal program at Ridge View Commons senior apartments located at 5200 Case Ave. in south Pleasanton.
- The Sojourner House homeless shelter (funded with a collaborative Section 108 loan) is located at 559 Meadowlark Drive in Livermore.

# Leveraging

Explain how federal funds leveraged additional resources (private, state and local funds), including a description of how matching requirements were satisfied, as well as how any publicly owned land or property located within the jurisdiction that were used to address the needs identified in the plan.

The majority of resources cited in the preceding narrative above consisted of non-federal funds. More specifically, the City's Housing and Human Services Grant (HHSG) program, which incorporates the City's annual CDBG allocation, represented the following match of federal to local funds in FY2016-2017:

- Federal (CDBG): \$284,763 (33%)
- Federal (HOME): \$105,372 (12%)
- Local (General Funds / Lower Income Housing Funds): \$465,251 (55%)
- Total: \$840,623 (100%)

# CR-20 - Affordable Housing 91.520(b)

Evaluation of the jurisdiction's progress in providing affordable housing, including the number and types of families served, the number of extremely low-income, low-income, moderate-income, and middle-income persons served.

	One-Year Goal	Actual
Number of Homeless households to be		
provided affordable housing units	0	0
Number of Non-Homeless households to be		
provided affordable housing units	0	0
Number of Special-Needs households to be		
provided affordable housing units	0	0
Total	0	0

**Table 5- Number of Households** 

	One-Year Goal	Actual
Number of households supported through		
Rental Assistance	0	3
Number of households supported through		
The Production of New Units	0	10
Number of households supported through		
Rehab of Existing Units	0	1
Number of households supported through		
Acquisition of Existing Units	0	0
Total	0	0

Table 6 - Number of Households Supported

# Discuss the difference between goals and outcomes and problems encountered in meeting these goals.

The City does nto typically build or own housing directly which impacts the ability to attain the annual goals listed above.

The first phase of Kottinger Gardens, a senior rental housing development, was completed in FY 2017-2018 with 131 units constructed and leased up and occupied by very low income seniors. The second phase, which will construct 54 additional senior rental housing units, began construction in January 2018.

The Rapid Re-Housing Program placed three (3) income-eligible households in permanent housing.

In FY 2017-2018, the SummerHill Andares development began construction of ten (10) Below Market Rate (BMR) homeownership units, pursuant to Pleasanton's Inclusionary Zoning Ordinance. Eight (8) income-eligible households moved into Andares while two (2) households

have been approved through the Pleasanton Homeownership Program but are awaiting for their units to be constructed and approved for occupancy in October 2018.

The Housing Rehabilitation Program provided a grant to a mobilehome owner whose water heater required a emergency replacement.

The new projects discussed above will ensure that the annual goals are met and exceeded over the longer term.

# Discuss how these outcomes will impact future annual action plans.

The City will continue to monitor its progress toward meeting annual goals for the production of affordable housing units for homeless, non-homeless, and special needs populations as current and future projects move forward toward construction and completion. The goals within annual Action Plans may be adjusted as needed.

Include the number of extremely low-income, low-income, and moderate-income persons served by each activity where information on income by family size is required to determine the eligibility of the activity.

Number of Persons Served	CDBG Actual
Extremely Low-income	0
Low-income	0
Moderate-income	0
Total	0

Table 7 - Number of Persons Served

#### **Narrative Information**

The overall number of beneficiaries from the City's Housing and Human Services Grant (HHSG) program for FY 2017-2018, including both CDBG and locally-funded activities, is summarized in Table P-1. The projects described above, the Kottinger Gardens project, the Summerhill Andares development, the Rapid Re-Housing program, and Housing Rehabilitation project were not funded with federal CDBG funds. Consequently, the number of persons served by these projects are not reflected on Table 7 - Number of Persons Served above.

Statistics for persons served through HOME-funded activities will be reported separately by Alameda County.

# CR-25 - Homeless and Other Special Needs 91.220(d, e); 91.320(d, e); 91.520(c) Evaluate the jurisdiction's progress in meeting its specific objectives for reducing and ending homelessness through:

# Reaching out to homeless persons (especially unsheltered persons) and assessing their individual needs

HOME Consortium jurisdictions continued their outreach to unsheltered persons during FY2017-2018. Abode's mobile outreach team covers all of South and East County and works closely with the human services and law enforcement departments of the cities to identify and contact unsheltered persons. In the last program year, Abode's outreach team reached 464 persons, and helped 24 homeless persons to obtain transitional housing and 18 homeless persons find permanent housing. As lead agency for AC Impact, a direct access to permanent housing from the streets program, Abode ensured that 58 high need individuals housed directly from places not meant for human habitation obtained or retained their housing, a 98% success rate. Street outreach worked with law enforcement in Fremont, Livermore, Hayward and Oakland to focus on chronically homeless persons whom law enforcement had identified as highly vulnerable and having particularly problematic street behavior. The City of Albany continued to fund the Berkeley Food and Housing Project to conduct outreach in its jurisdiction, serving 11 individuals including helping 4 to obtain permanent housing. San Leandro funded Building Futures with Women and Children to conduct street outreach, serving 48 individuals. The city of Hayward funded the Community Action Network to provide street outreach to 35 individuals living outdoors in its jurisdiction.

The City of Pleasanton partners with several agencies that provide outreach to homeless individuals and families, including Tri-Valley Haven and Open Heart Kitchen, both of which offer food programs and related services. Pleasanton also funded homeless outreach services through Abode Services in FY 2017-2018 through City funds and will report those outcomes in the FY2017-2018 CAPER.

# Addressing the emergency shelter and transitional housing needs of homeless persons

Although State ESG funding for emergency shelters in the HOME Consortium was reduced in both 2015 and 2016 funding rounds, all shelters in the HOME Consortium remained open during the reporting period, due to local funds being provided by the Alameda County Social Services Agency. Year round emergency shelter capacity within the HOME Consortium consisted of 231 beds for families with minor children and 153 beds for single adults. During the rainy season, warming station shelters operated in in Fremont (35 beds), Hayward (40 Beds), Livermore (25 beds), and San Leandro (25 beds). Two transitional housing projects converted into permanent housing reducing the overall capacity by 62 beds-33 for families and 29 for unaccompanied adults. Current capacity stands at 86 family beds and 90 single beds (62 of those are grant per diem beds restricted to Veterans). The majority of the Continuum of Care's homeless population continues to be unsheltered (69% as of the January 30, 2017 Point-In-Time Count). The strategy for meeting this need is to try and resolve persons' homelessness more quickly, especially in transitional housing, so that each bed is used to support multiple people throughout the year. In 2015, HUD changed the way it measured length of time homeless by having communities calculate the combined average length of stay for persons in transitional housing and emergency shelter programs. The new base line average for Alameda County is 170 nights, just under 6 months, and a 16 night decrease from 2016. In 2018 shelter options have opened or are under development including 80 beds through Oakland's two pilot cabin community sites, 45 beds at the Berkeley STAIR center, and 90 beds of transitional housing in Oakland. The City of Alameda expanded the shelter available in the HOME Consortium by adding 20 winter shelter beds. As in past years, several HOME consortium cities will fund severe winter shelters again this coming winter.

Helping low-income individuals and families avoid becoming homeless, especially extremely low-income individuals and families and those who are: likely to become homeless after being discharged from publicly funded institutions and systems of care (such as health care facilities, mental health facilities, foster care and other youth facilities, and corrections programs and institutions); and, receiving assistance from public or private agencies that address housing, health, social services, employment, education, or youth needs

The Continuum is working with a number of publicly funded institutions of care to ensure that persons are not discharged into homelessness. The realignment housing program has housing specialists work with persons in the County jail on their housing needs prior to their release date and is funded by Alameda County Probation Department to rapidly rehouse those who are or could become homeless. It also participated actively in the Youth Transitions Planning partnership funded by Health and Human services (HHS) to ensure that no transitional age youth aging out of foster care exits to homelessness. The partnership works to coordinate the foster care and McKinney funded housing resources to ensure youth do not fall out of housing.

Alameda County is a "housing first" continuum of care. All funded programs prioritize finding clients permanent housing as quickly as possible without any clinical pre-conditions, such as sobriety, medication compliance or utilizing a shelter or transitional housing program first. We continue to expand Rapid Rehousing and Permanent Supportive Housing (PSH) throughout the county. Since 2015 RRH capacity has grown by 46%; currently there are 1,200 slots available annually. Likewise PSH has grown by 32% since 2015; currently there are 2,398 units in the county and 67 units in development. In 2018 the county was awarded an additional 125 VASH vouchers. Measure A1 funds have been awarded to 19 projects with 120 units dedicated so far to homeless households. The HOME Consortium continues to expand RRH, primarily using local general fund and state TANF dollars and support the inclusion of PSH units as part of larger affordable housing developments.

Helping homeless persons (especially chronically homeless individuals and families, families with children, veterans and their families, and unaccompanied youth) make the transition to permanent housing and independent living, including shortening the period of time that individuals and families experience homelessness, facilitating access for homeless individuals and families to affordable housing units, and preventing individuals and families who were recently homeless from becoming homeless again

We are building a Housing Crisis Response System in Alameda County that prevents homelessness whenever possible, provides dignified homeless safety net services, and maintains people in permanent homes with ongoing subsidies and services. Coordinated Entry is the front door and central organizing feature of the Housing Crisis Response System. The purpose of Coordinated Entry is to quickly assess the needs of people in crisis, connect them to available support, and track the outcomes and performance of the system. Coordinated Entry provides a standard and transparent way for the Housing Crisis Response System to effectively identify people in Alameda County who are experiencing a housing crisis and assess their needs, then prioritize and match them to the most supportive services and housing programs for which they are eligible. To do this, EveryOne Home manages a Countywide By-Name-List, which is maintained in HMIS and governed by all applicable privacy and security policies. The BNL is the Continuum's primary focus for bringing an end to chronic homelessness. According to the 2017 Point-In-Time Count, the number of persons experiencing chronic homelessness has increased from 660 in 2015 to 1,652 in 2017. As of August 1<sup>st</sup> 2018, all PSH units are filled using the Countywide By-Name-List (BNL).

Eventually housing navigation, emergency shelter, transitional housing, rapid-rehousing, and tenancy sustaining services will also be resources matched to the highest priority household based on need, length of time homeless, and other vulnerability factors.

Operation Vets Home is the collaborative continuum-wide effort to bring an end to veteran homelessness. Members consist of VA staff, veteran housing providers, and CoC staff. Other providers and elected officials participate sporadically. The group worked a By-Name-List of homeless veterans since the fall of 2015. As of May 31, 2018, the BNL stands at 341 individuals of whom 30% (102 individuals) are chronically homeless. With 125 new VASH vouchers coming online in 2018 and 67 more project-based subsidies under construction, the CoC expects to make significant progress toward ending chronic homelessness among veterans in 2018.

The HOME Consortium has also expanded resources for families experiencing homelessness and seen the number of homeless families drop by 42% from 462 in 2013, to 324 in 2015, and then to 270 in the 2017 Point-In-Time Count. One major shift that took effect during this reporting period was to convert a scattered site transitional housing program that served 47 families per year to Rapid Rehousing, which allows the program to step-down the rental subsidy amount gradually over time, allowing the subsidy funds to be spread over more families, doubling the program's annual capacity. Providers within the Consortium have also been awarded funds to rehouse homeless families on TANF using money from the State of California award to the County Social Service Agency. ESG funds and County general funds are also assisting families.

# CR-30 - Public Housing 91.220(h); 91.320(j)

# Actions taken to address the needs of public housing

Kottinger Place, a 50-unit apartment complex for seniors built in the 1970's, is the only Public Housing development located in Pleasanton. Over the past ten years, the City has committed over \$150,000 in CDBG and City Housing Funds to implement significant exterior rehabilitation projects, including parking and pavement repairs and landscape rehabilitation improvements (for energy efficiency and maintenance cost reduction). The level of City investment was reduced in recent years with continued Capital Grant funding (approximately \$50,000 per year) from HUD as well as HUD's introduction of the Operating Subsidy (of which Kottinger Place has received an average of approximately \$100,000 per year).

As described earlier in this report, the City is currently working with MidPen Housing Corporation on a plan to redevelop Kottinger Place (50 units) together with Pleasanton Gardens, a 40-unit Section 236 / Section 8 elderly housing complex across the street. The new project will have 185 total units for rental at very low and extremely low income levels. The first phase (131 units) has been constructed and fully occupied since Fall 2017. The second phase (54 units on the same site as the former 40-unit Pleasanton Gardens) is currently under construction. This project will significantly improve the quality and quantity of the current aging Public Housing complex.

# Actions taken to encourage public housing residents to become more involved in management and participate in homeownership

Kottinger Place is Pleasanton's only Public Housing development. At the present time, all residents are elderly. While they are encouraged to be involved in management activities (e.g., through regular resident meetings), there is no program to promote home ownership due to the nature of the resident population.

## Actions taken to provide assistance to troubled PHAs

Not applicable. The Pleasanton Housing Authority has been designated as a High Performing PHA by HUD.

# CR-35 - Other Actions 91.220(j)-(k); 91.320(i)-(j)

Actions taken to remove or ameliorate the negative effects of public policies that serve as barriers to affordable housing such as land use controls, tax policies affecting land, zoning ordinances, building codes, fees and charges, growth limitations, and policies affecting the return on residential investment. 91.220 (j); 91.320 (i)

The City recently completed an update to its Housing Element which was subsequently certified by the State. The update includes revised policies that will guide City programs for affordability, preservation, discrimination, and other housing-related concerns consistent with state and federal requirements concerning housing affordability. The updated Housing Element incorporates the new regional housing needs determination "fair share" targets that were recently established by the Association of Bay Area Governments (ABAG). Most significantly, the Housing Element identified approximately 70 acres of land for new high density residential development which has created new opportunities for the development of new affordable rental housing in coming years. The 70 acres is spread over approximately 20 individual sites of varying sizes that are located throughout Pleasanton (see Figure P-1). The City Council approved rezonings for all of the affected properties in 2012, and eight (8) new multi-family residential projects have been constructed. The City's General Plan recently underwent a comprehensive update which was approved by the City Council in 2009.

# Actions taken to address obstacles to meeting underserved needs. 91.220(k); 91.320(j)

The City's Housing Commission (HC) continued to address affordable housing issues during FY 2017-2018. The HC was formed in 1996 and has since taken on a strong role as an affordable housing advocate, reviewing and formulating recommendations concerning City policies for affordable housing projects, a budget for use of the City's Housing Fund, requests for City fee waivers, the development of incentives for affordable housing developers, inclusionary zoning policies, rent increases relative to Section 8 assistance, and other issues.

## Actions taken to reduce lead-based paint hazards. 91.220(k); 91.320(j)

No specific housing rehabilitation programs were implemented during the program period to reduce lead-based paint hazards inasmuch as the City's housing stock is generally young and in good condition. Mitigations continue to be implemented on an as-needed basis in conjunction with the City's housing rehabilitation program (funded through the CDBG program and administered by Alameda County HCD). The City is not currently a party to the joint powers agreement which established Alameda County's existing lead abatement program. However, the City participated informally with the County's Lead Poisoning Prevention Program and with the City of Livermore to produce a new brochure publicizing concerns regarding lead-based paint for distribution in the respective cities. These brochures were provided to the Pleasanton Unified School District, Resources for Family Development, C.A.P.E./Head Start, and several other agencies for distribution to clients with young children. The City will consider conducting targeted mailings to existing homes built before 1978 as deemed necessary.

# Actions taken to reduce the number of poverty-level families. 91.220(k); 91.320(j)

The City established the Tri-Valley Housing Scholarship Program in the late 1990's to provide a meaningful tool to assist persons who are homeless or at risk of homelessness to rise above poverty. Emergency assistance provided through the Linkages program and also through local support of emergency services such as the Open Heart Kitchen has helped to address the roots of poverty. No additional specific anti-poverty programs or strategies were initiated locally during the program period inasmuch as Pleasanton has a low poverty level relative to other areas of Alameda County.

City staff participated on the Alameda County Continuum of Care Working Group to develop a county-wide network of policies and programs to address homelessness. This effort is anticipated to improve the delivery of homeless services in the Tri-Valley area. The availability of data from the decennial census for the year 2010 has provided an updated profile of the income levels of Pleasanton residents.

Specific actions to reduce the number of poverty-level families have included:

- 2011 update of Tri-Valley Human Services Needs Assessment by the cities of Pleasanton and Livermore.
- Production of a regional "pocket guide" to area human services which provides important information for consumers.
- Sponsorship of several foreclosure assistance workshops in collaboration with Housing and Economic Rights Advocates (HERA), the Tri-Valley Housing Opportunity Center (TVHOC), and the cities of Dublin and Livermore.
- A mailout to condominium homeowners associations to advertise the services of the Tri-Valley Housing Opportunity Center to condo owners facing default or foreclosure.
- Collaboration with the cities of Livermore and Dublin and the County of Alameda on a regional Homelessness Prevention and Rapid Re-Housing Program (HPRP) program involving the City of Livermore Horizons Program, ECHO Housing, and Abode Services (the program was terminated in 2012 when funds were exhausted).
- Participation in the Tri-Valley Poverty Awareness Initiative (TVPAI), a multi-sector collaboration formed in 2013 to address issues of hidden poverty in the Tri-Valley Area. In addition to local jurisdictions, membership includes large and influential corporate members. The TVPAI has met regularly and continues to grow and launch effective strategies to address the hidden poverty in the Tri-Valley area.

## Actions taken to develop institutional structure. 91.220(k); 91.320(j)

The City's Housing Manager is responsible for coordinating a variety of housing-related efforts which have heretofore been distributed among various City departments and contract agencies. As described earlier, the City established a Housing Commission in 1996. This commission has taken on a strong role as an affordable housing advocate. The Housing Commission has established several project-specific task forces (e.g., the Assisted Living Facility Subcommittee, the Kottinger Place Redevelopment Task Force, City Council / Commission Grant Process Working Group, etc.) to work on specific affordable housing projects and activities.

In FY 2017-2018, the City completed the eight full year of implementation of the City's community grant allocation program that consolidated funds from multiple sources (e.g., CDBG, HOME, City Lower Income Housing Fund, and General Fund dollars for human services) into a single allocation process called the Housing and Human Services Grant (HHSG) program. The HHSG program was introduced in 2009 and has increased the aggregate amount of funding available agencies as well as the efficiency in allocating and utilizing the funds. The application process was converted to an online system (ZoomGrants) for the FY 2010 funding cycle, and all reporting and invoicing is now being conducted electronically. Such enhancements to the local institutional structure continue to improve the City's ability to coordinate and deliver housing and human services.

The City's Human Services Commission continues to meet monthly to coordinate the delivery of services to lower income residents and special needs groups in the subregion in cooperation with "Interact," a body comprised of representatives of each of the social service agencies in the Tri-Valley

area. Approximately twice yearly, the Commission has held a special, joint meeting with the City of Livermore Human Services Commission to coordinate the delivery of services in the greater Tri-Valley area and to collaborate on such regional projects as the "Pocket Guide to Human Services" and the Tri-Valley Human Services Needs Assessment.

# Actions taken to enhance coordination between public and private housing and social service agencies. 91.220(k); 91.320(j)

The City of Pleasanton has continued to participate in the Tri-Valley Affordable Housing Committee (TVAHC), which is made up of representatives from the jurisdictions in the Tri-Valley area (Pleasanton, Livermore, Dublin, San Ramon, Danville, and the counties of Alameda and Contra Costa).

Pleasanton has cooperated in many instances with the cities of Livermore and Dublin to fund projects and services which are of benefit to the Tri-Valley area, assisting agencies which are located outside of Pleasanton but provide important services to Pleasanton residents. Examples of such support include:

- Arroyo Vista (Dublin)
  - o Public Housing (rental) for very low income families
- Kaleidoscope Activity Center (Dublin)
  - Educational program for children with developmental disabilities
- Arroyo Commons (Livermore)
  - o Rental housing for adults with developmental disabilities
- Las Posadas (Livermore)
  - Rental housing for very low income families
- Livermore Transitional Housing (Livermore)
  - Transitional housing facility for families emerging from homelessness
- Tri-Valley Haven for Women (Livermore)
  - Shelter for women and children victims of domestic violence
- ECHO Housing
  - Non-profit provides tenant-landlord and fair housing counseling and homebuyer and credit counseling education
- Alameda County Linkages Program (Alameda County)
  - Temporary rent subsidies for dually-diagnosed persons emerging from homelessness
- Housing Alliance Project (Castro Valley)
  - o Rental housing for very low income persons with special needs
- Fremont Oak Gardens (Fremont)
  - o Below market rental housing for deaf senior citizens
- Carmen Ave. Apartments (Livermore)
  - Rental housing for adults with disabilities and for victims of domestic violence

During FY 2017-2018, in spite of increasing land costs and community pressures to curtail additional development, the City continued to work with private developers to encourage the construction of affordable housing in Pleasanton.

# Identify actions taken to overcome the effects of any impediments identified in the jurisdictions analysis of impediments to fair housing choice. 91.520(a)

As an active member of the Alameda County HOME Consortium, the City continues to adhere to the Consortium's Analysis of Impediments to Fair Housing (AI) update that was completed in early 2015. A

Consortium-level approach has been deemed appropriate for this type of analysis because the constraints to fair housing choice, as well as the opportunities to address these constraints, are common to the jurisdictions in our sub-region. The HOME Consortium Analysis of Impediments includes demographic information for each jurisdiction, an evaluation of each jurisdiction's fair housing status, a description of public and private impediments to fair housing choice, and an assessment of current public and private fair housing programs.

As described earlier, the City provides fair housing and housing counseling services to area residents through a contract with ECHO Housing. The City's funding of this service is high on a per-capita basis relative to other communities, and the majority of this service is paid for with local rather than HUD funds. In addition to the general services provide through the City's contract with ECHO, the City of Pleasanton has been active in the following areas:

- Annual sponsorship of the East Bay Housing Organization (EBHO) whose efforts focus on a public
  education campaign to address local opposition to and misconceptions about affordable
  housing. The City has collaborated with EBHO and with other local jurisdictions to conduct public
  tours of local affordable housing projects and forums focused on specific housing issues, usually in
  conjunction with the annual "Affordable Housing Week" events. Held on May 17, 2018, the "TriValley Affordable Housing Tour 2018" shuttled twelve (12) members from the public to affordable
  housing developments in Dublin, Danville, San Ramon, Pleasanton, and Livermore.
- Collaborative funding of regional housing projects benefiting Pleasanton residents (listed earlier).
- An extensive Housing Rehabilitation Program through a contract with Habitat for Humanity, the City's new housing rehabilitation program administrator, which ensures outreach to minority and women contractors as well as local business enterprises.
- Rehabilitation grants and loans available to assist landlords in removing accessibility barriers to expand rental opportunities for persons with physical disabilities.
- Use of local, State, and HOME funds to construct and or acquire and rehabilitate housing units for rental by persons with physical, mental, and developmental disabilities.
- Sponsorship of the Rapid Re-Housing Program, formerly the Tri-Valley Housing Scholarship Program, through a contract with Abode Services, which offers tenant-based rental assistance to households who are homeless or at risk of being homeless.

# CR-40 - Monitoring 91.220 and 91.230

Describe the standards and procedures used to monitor activities carried out in furtherance of the plan and used to ensure long-term compliance with requirements of the programs involved, including minority business outreach and the comprehensive planning requirements. The City continues to implement procedures targeted at ensuring compliance with program requirements on an on-going basis. Since becoming an entitlement city in FY 1994, staff has refined procedures for monitoring subrecipients, tracking fixed assets, ensuring compliance with wage requirements, and other provisions. City staff has acquired additional ideas from other jurisdictions which are planned for implementation in the near future to further improve program compliance. For example, several years ago, staff from the cities of Pleasanton and Livermore began to collaborate in annual monitoring visits with subrecipients that are funded by both cities. This relationship was expanded in 2012 to include the City of Dublin (a non-entitlement Urban County jurisdiction).

The City maintains an active database of potential interested parties and uses it to send out notification of grant funding opportunities at the beginning of every application cycle (early December). The list currently includes approximately 250 nonprofit agencies, individuals, and other interested parties. In addition, ads are placed in local newspapers (including the Pleasanton Weekly which is distributed to every household in Pleasanton) and on the City's website. Several years ago, the City converted its grant management system to an online system supported by ZoomGrants. This provides a new and effectively global means of access to the City's annual grant funding opportunities.

The City works closely with Habitat for Humanity to maintain a database of minority and female-owned businesses that are eligible to provide work on grant and loan jobs through the City's Housing Rehabilitation Program. Grant agreements include all applicable language requiring subrecipient conformance with prevailing wage, MBE/WBE, Section 3, and other applicable federal and local requirements.

# Citizen Participation Plan 91.105(d); 91.115(d)

# Describe the efforts to provide citizens with reasonable notice and an opportunity to comment on performance reports.

The City provides several opportunities to solicit comments from the public on the CAPER:

- Notice of the annual CAPER hearing before the City's Human Services Commission is publicized in the Pleasanton Weekly which is delivered to all residents of Pleasanton.
- Subrecipients of grant funds are sent direct notices via email and regular mail.
- The Human Services Commission meeting on September 5<sup>th</sup>, 2018 held a public hearing to review and discuss the annual CAPER and also included a section inviting general comments from members of the public which become part of the written record via the meeting minutes. There were no public comments received during this public hearing.
- The draft CAPER report was posted on the Citys' website with the current Consolidated Plan and Action Plan. Members of the public are provided numerous ways to provide comments to the City. There were no public comments received between the public comment period of September 10<sup>th</sup> through 24<sup>th</sup>, 2018.
- The County of Alameda coordinates a regional public review period for the annual CAPER through the Alameda County HOME Consortium (of which Pleasanton is a member jurisdiction). There were no public comments received.

# CR-45 - CDBG 91.520(c)

Specify the nature of, and reasons for, any changes in the jurisdiction's program objectives and indications of how the jurisdiction would change its programs as a result of its experiences. There were no changes to the City's program objectives.

Does this Jurisdiction have any open Brownfields Economic Development Initiative (BEDI) grants?

[BEDI grantees] Describe accomplishments and program outcomes during the last year. Not applicable as Pleasanton is not a BEDI grantee.

# **IDIS REPORTS**

PR 23 – Summary of Accomplishments



DATE: 09-26-18 TIME: PAGE:

13:51

# PLEASANTON

# Count of CDBG Activities with Disbursements by Activity Group & Matrix Code

Activity Group	Activity Category	Open Count	Open Activities Disbursed	Completed Count	Completed Activities Disbursed	Program Year Count	Total Activities Disbursed
Housing	Rehab; Single-Unit Residential (14A)	2	\$0.00	1	\$0.00	3	\$0.00
	Total Housing	2	\$0.00	1	\$0.00	3	\$0.00
Public Facilities and Improvement	s Health Facilities (03P)	1	\$0.00	0	\$0.00	1	\$0.00
	Other Public Improvements Not Listed in 03A-03S (03Z)	2	\$0.00	1	\$15,000.00	3	\$15,000.00
	Total Public Facilities and Improvements	3	\$0.00	1	\$15,000.00	4	\$15,000.00
Public Services	Other Public Services Not Listed in 05A-05Y, 03T (05Z)	0	\$0.00	1	\$40,500.00	1	\$40,500.00
	Total Public Services	0	\$0.00	1	\$40,500.00	1	\$40,500.00
General Administration and	General Program Administration (21A)	0	\$0.00	1	\$54,000.00	1	\$54,000.00
Planning	Total General Administration and Planning	0	\$0.00	1	\$54,000.00	1	\$54,000.00
Repayment of Section 108 Loans	Planned Repayment of Section 108 Loan Principal (19F)	0	\$0.00	1	\$20,062.00	1	\$20,062.00
	Total Repayment of Section 108 Loans	0	\$0.00	1	\$20,062.00	1	\$20,062.00
Grand Total		5	\$0.00	5	\$129,562.00	10	\$129,562.00



DATE: 09-26-18 TIME: 13:51 PAGE: 2

PLEASANTON

# CDBG Sum of Actual Accomplishments by Activity Group and Accomplishment Type

Activity Group	Matrix Code	Accomplishment Type			Program Year
Activity Group	Wattix Code	Accomplishment Type	Open Count Comp	leted Count	Totals
Housing	Rehab; Single-Unit Residential (14A)	Housing Units	28	10	38
	Total Housing		28	10	38
Public Facilities and	Health Facilities (03P)	Public Facilities	230	0	230
Improvements	Other Public Improvements Not Listed in 03 (03Z)	3A-03S Public Facilities	0	194	194
	<b>Total Public Facilities and Improveme</b>	nts	230	194	424
Public Services	Other Public Services Not Listed in 05A-05Y (05Z)	7, 03T Persons	0	939	939
	Total Public Services		0	939	939
Grand Total			258	1,143	1,401



DATE: 09-26-18 TIME: PAGE:

13:51 3

# PLEASANTON

# **CDBG Beneficiaries by Racial / Ethnic Category**

Housing-Non Housing	Race		Total Hispanic		Total Hispanic
		Total Persons	Persons Total	Households	Households
Housing	White	0	0	36	1
	Black/African American	0	0	1	0
	Asian	0	0	1	0
	Total Housing	0	0	38	1
Non Housing	White	943	234	0	0
-	Black/African American	15	0	0	0
	Asian	231	0	0	0
	American Indian/Alaskan Native	8	0	0	0
	American Indian/Alaskan Native Native Hawaiian/Other Pacific Islander	10	0	0	0
	Other multi-racial	156	26	0	0
	Total Non Housing	1,363	260	0	0
Grand Total	White	943	234	36	1
	Black/African American	15	0	1	0
	Asian	231	0	1	0
	American Indian/Alaskan Native	8	0	0	0
	Native Hawaiian/Other Pacific Islander	10	0	0	0
	Other multi-racial	156	26	0	0
	Total Grand Total	1,363	260	38	1



DATE: 09-26-18 TIME: 13:51 PAGE: 4


# PLEASANTON

# **CDBG Beneficiaries by Income Category**

	Income Levels	Owner Occupied	Renter Occupied	Persons
Non Housing	Extremely Low (<=30%)	0	0	468
	Low (>30% and <=50%)	0	0	600
	Mod (>50% and <=80%)	0	0	0
	Total Low-Mod	0	0	1,068
	Non Low-Mod (>80%)	0	0	65
	Total Beneficiaries	0	0	1,133

# **IDIS REPORTS**

PR 03 – CDBG Activity Summary Report



Objective:

Date: 28-Aug-2018

Time: 18:05 Page: 1

**PGM Year:** 2013

Project: 0010 - Neighborhood Solutions - Housing Rehabilitation Program

265 - Neighborhood Solutions / Housing Rehab Program **IDIS Activity:** 

Open Status:

> Availability/accessibility Outcome: 200 Old Bernal Ave Pleasanton, CA 94566-7016

> > Matrix Code: Rehab; Single-Unit Residential (14A) National Objective: LMH

Provide decent affordable housing

**Initial Funding Date:** 10/21/2013

**Description:** 

Provision of loans and small grants to low-income Pleasanton homeowners to make needed improvements to their homes.

# **Financing**

Location:

	Fund Type	Grant Year	Grant	Funded Amount	Drawn In Program Year	Drawn Thru Program Year
		Pre-2015		\$46,991.16	\$0.00	\$0.00
CDBG	EN	2012	B12MC060050		\$0.00	\$9,425.19
CDBG		2013	B13MC060050		\$0.00	\$30,728.56
	PI			\$8,690.84	\$0.00	\$8,690.84
Total	Total			\$55,682.00	\$0.00	\$48,844.59


# **Proposed Accomplishments**

Housing Units: 13

# **Actual Accomplishments**

No contract and a second second	C	Owner	Rent	er		Total  Hispanic  0 0 0 0 0 0 0 0 0 0 0 0 0 0 0 0 0	Person	
Number assisted:	Total	Hispanic	Total	Hispanic	Total	Hispanic	Total	Hispanic
White:	18	0	0	0	18	0	0	0
Black/African American:	0	0	0	0	0	0	0	0
Asian:	0	0	0	0	0	0	0	0
American Indian/Alaskan Native:	0	0	0	0	0	0	0	0
Native Hawaiian/Other Pacific Islander:	0	0	0	0	0	0	0	0
American Indian/Alaskan Native & White:	0	0	0	0	0	0	0	0
Asian White:	0	0	0	0	0	0	0	0
Black/African American & White:	0	0	0	0	0	0	0	0
American Indian/Alaskan Native & Black/African American:	0	0	0	0	0	0	0	0
Other multi-racial:	0	0	0	0	0	0	0	0
Asian/Pacific Islander:	0	0	0	0	0	0	0	0
Hispanic:	0	0	0	0	0	0	0	0

PR03 - PLEASANTON Page: 1 of 21



**PLEASANTON** 

Date: 28-Aug-2018

Time: 18:05

# Benefitting

Page: 2

Total:	18	0	0	0	18	0	0	0
Female-headed Households:	10		0		10			

Income Category:

moome category.	Owner	Renter	Total	Person
Extremely Low	3	0	3	0
Low Mod	11	0	11	0
Moderate	4	0	4	0
Non Low Moderate	0	0	0	0
Total	18	0	18	0
Percent Low/Mod	100.0%		100.0%	

rehabilitation program administrator.

#### **Annual Accomplishments**

Years **Accomplishment Narrative** 2013 The program provided many critically necessary repairs and replacements this year, and was an overwhelming success, particularly in the low income senior (mobile home) community. Many homeowners found themselves without water heaters, heat, or air conditioning and the Housing Rehab Program (HRP) was able to come to the rescue. The HRP upgraded several dangerous electrical systems. Dual-pane windows, for energy efficiency upgrades was an extremely popular item. Several roofs were replaced (particularly important for mobile homes). The HRP worked with two projects that involved disabled adults this year. Working with REACH (another sub-recipient) the HRP was able to remodel outdated bathrooms and turn them into units that were easy to manage for the tenants. The program was deemed a significant success and a positive influence on the community. Success is measured by the number of projects completed. The HRP had a goal of 10 households to rehabilitate, and the actual number of households assisted was 18 (almost double the goal). 2016 The City of Pleasanton changed housing rehabilitation program administrator in the middle of FY2015-2016 as the founder and president of Neighborhood Solutions retired. Consequently, without an administrator, the City temporarily suspended its Housing Rehabilitation Program. In

The remaining fund balance for this activity will be drawn down in FY2017-2018, and the City will close out this activity.

PR03 - PLEASANTON Page: 2 of 21

FY2016-2017, after issuing a Request for Proposal (RFP) for a program administrator, the City selected Habitat for Humanity as its new housing



Date: 28-Aug-2018

Time: 18:05 Page: 3

PGM Year: 2014

**Project:** 0007 - Neighborhood Solutions - Housing Rehabilitation Program

**IDIS Activity:** 272 - Housing Rehabilitation Program

Status: Completed 11/28/2017 12:00:00 AM

A 11 0

Location: Address Suppressed

Objective: Provide decent affordable housing

Outcome: Sustainability

Matrix Code: Rehab; Single-Unit Residential (14A)

National Objective: LMH

Initial Funding Date: 08/12/2014

**Description:** 

Housing Rehabilitation Program offering loans and grants to low-income Pleasanton homeowners and renters.

# **Financing**

	Fund Type	Grant Year	Grant	Funded Amount	Drawn In Program Year	Drawn Thru Program Year
	EN	Pre-2015		\$31,313.47	\$0.00	\$0.00
CDBG	EIN	2013	B13MC060050		\$0.00	\$31,313.47
	PI			\$60,203.78	\$0.00	\$60,203.78
Total	Total			\$91,517.25	\$0.00	\$91,517.25


# **Proposed Accomplishments**

Housing Units: 15

# **Actual Accomplishments**

Number assisted:	(	Owner	Rent	er		Total	Pe	erson
Number assisted.	Total	Hispanic	Total	Hispanic	Total	Hispanic	Total	Hispanic
White:	9	1	0	0	9	1	0	0
Black/African American:	1	0	0	0	1	0	0	0
Asian:	0	0	0	0	0	0	0	0
American Indian/Alaskan Native:	0	0	0	0	0	0	0	0
Native Hawaiian/Other Pacific Islander:	0	0	0	0	0	0	0	0
American Indian/Alaskan Native & White:	0	0	0	0	0	0	0	0
Asian White:	0	0	0	0	0	0	0	0
Black/African American & White:	0	0	0	0	0	0	0	0
American Indian/Alaskan Native & Black/African American:	0	0	0	0	0	0	0	0
Other multi-racial:	0	0	0	0	0	0	0	0
Asian/Pacific Islander:	0	0	0	0	0	0	0	0
Hispanic:	0	0	0	0	0	0	0	0
Total:	10	1	0	0	10	1	0	0

PR03 - PLEASANTON Page: 3 of 21



Date: 28-Aug-2018

Time: 18:05 Page: 4

Female-headed Households: 7 0 7


Income Category:				
, , , , , , , , , , , , , , , , , , , ,	Owner	Renter	Total	Person
Extremely Low	0	0	0	0
Low Mod	10	0	10	0
Moderate	0	0	0	0
Non Low Moderate	0	0	0	0
Total	10	0	10	0
Percent Low/Mod	100.0%		100.0%	

# **Annual Accomplishments**

Years Accomplishment Narrative # Benefitting

The Housing Rehabilitation Program is funded through two sources, one of which is CDBG. To date, a total of 10 low-income Pleasanton homeowners have received rehabilitation services through small minor home repair grants (9) or larger loans (1) to make needed improvements to their homes. In addition, 5 grants and 2 loans are in progress as of May 2015.

PR03 - PLEASANTON Page: 4 of 21



Date: 28-Aug-2018

Time: 18:05 Page: 5

**PGM Year:** 2015

Project: 0003 - Neighborhood Solutions - Housing Rehabilitation Program

279 - Neighborhood Solutions / Housing Rehab Program **IDIS Activity:** 

Open Status:

200 Old Bernal Ave Pleasanton, CA 94566-7016

Objective:

Provide decent affordable housing

Outcome:

Availability/accessibility

Matrix Code: Rehab; Single-Unit Residential (14A)

National Objective: LMH

**Initial Funding Date:** 

08/14/2015

**Description:** 

Provision of loans and small grants to low-income Pleasanton homeowners to make needed improvements to their homes.

# **Financing**

Location:

	Fund Type	Grant Year	Grant	Funded Amount	Drawn In Program Year	Drawn Thru Program Year
CDBG	EN	2015	B15MC060050	\$74,800.00	\$0.00	\$66,893.59
Total	Total			\$74,800.00	\$0.00	\$66,893.59


# **Proposed Accomplishments**

Housing Units: 10

# **Actual Accomplishments**

Number assisted:	Owner		Renter		Total		Person	
Number assisted.	Total	Hispanic	Total	Hispanic	Total	Hispanic	Total	Hispanic
White:	9	0	0	0	9	0	0	0
Black/African American:	0	0	0	0	0	0	0	0
Asian:	1	0	0	0	1	0	0	0
American Indian/Alaskan Native:	0	0	0	0	0	0	0	0
Native Hawaiian/Other Pacific Islander:	0	0	0	0	0	0	0	0
American Indian/Alaskan Native & White:	0	0	0	0	0	0	0	0
Asian White:	0	0	0	0	0	0	0	0
Black/African American & White:	0	0	0	0	0	0	0	0
American Indian/Alaskan Native & Black/African American:	0	0	0	0	0	0	0	0
Other multi-racial:	0	0	0	0	0	0	0	0
Asian/Pacific Islander:	0	0	0	0	0	0	0	0
Hispanic:	0	0	0	0	0	0	0	0
Total:	10	0	0	0	10	0	0	0
Female-headed Households:	4		0		4			

PR03 - PLEASANTON Page: 5 of 21



Date: 28-Aug-2018 Time: 18:05

Page: 6

Income Category:


0 ,	Owner	Renter	Total	Person
Extremely Low	6	0	6	0
Low Mod	3	0	3	0
Moderate	1	0	1	0
Non Low Moderate	0	0	0	0
Total	10	0	10	0
Percent Low/Mod	100.0%		100.0%	

# **Annual Accomplishments**

Years	Accomplishment Narrative	# Benefitting
2015	The program provided many critically necessary repairs and replacements this year, and was a significant success, particularly in the low income senior (mobile home) community. Many homeowners found themselves without water heaters, heat, or air conditioning and the Housing Rehab Program (HRP) was able to provide needed assistance. The HRP upgraded several dangerous electrical systems. Dual-pane windows, for energy efficiency upgrades was an extremely popular item. Several roofs were replaced (particularly important for mobile homes). The HRP again worked with several projects that involved disabled adults. The program was deemed a significant success and a positive influence on the community. Success is measured by the number of projects completed. The HRP had a goal of 10 households to rehabilitate, and the actual number of households assisted was 10.	
2016	The City of Pleasanton changed housing rehabilitation program administrator in the middle of FY2015-2016 as the founder and president of Neighborhood Solutions retired. Consequently, without an administrator, the City temporarily suspended its Housing Rehabilitation Program. In FY2016-2017, after issuing a Request for Proposal (RFP) for a program administrator, the City selected Habitat for Humanity as its new housing rehabilitation program administrator.	

The remaining fund balance for this activity will be drawn down in FY2017-2018, and the City will close out this activity.

PR03 - PLEASANTON Page: 6 of 21



Date: 28-Aug-2018

Time: 18:05 Page: 7

PGM Year: 2015

**Project:** 0008 - Axis Community Health

**IDIS Activity:** 284 - Axis Community Health

Status: Open

5925 W Las Positas Blvd Pleasanton, CA 94588-8537

Objective: Create suitable living environments

Outcome: Availability/accessibility

Matrix Code: Health Facilities (03P) National Objective: LMC

Initial Funding Date: 08/27/2015

**Description:** 

Location:

The improvement (interior and exterior remodeling) of a new community medical clinic for Axis Community Health to be located at 5925 West Las Positas Boulevard in Pleasanton, California.

### **Financing**

	Fund Type	Grant Year	Grant	Funded Amount	Drawn In Program Year	Drawn Thru Program Year
CDBG	SL	2014	B14MC060050	\$950,000.00	\$0.00	\$0.00
Total	Total			\$950,000.00	\$0.00	\$0.00


#### **Proposed Accomplishments**

Public Facilities: 1

# **Actual Accomplishments**

Number assisted:	Owner		Renter		Total		Person	
	Total	Hispanic	Total	Hispanic	Total	Hispanic	Total	Hispanic
White:	0	0	0	0	0	0	173	97
Black/African American:	0	0	0	0	0	0	9	0
Asian:	0	0	0	0	0	0	39	0
American Indian/Alaskan Native:	0	0	0	0	0	0	2	0
Native Hawaiian/Other Pacific Islander:	0	0	0	0	0	0	2	0
American Indian/Alaskan Native & White:	0	0	0	0	0	0	0	0
Asian White:	0	0	0	0	0	0	0	0
Black/African American & White:	0	0	0	0	0	0	0	0
American Indian/Alaskan Native & Black/African American:	0	0	0	0	0	0	0	0
Other multi-racial:	0	0	0	0	0	0	5	0
Asian/Pacific Islander:	0	0	0	0	0	0	0	0
Hispanic:	0	0	0	0	0	0	0	0
Total:	0	0	0	0	0	0	230	97
Female-headed Households:	0		0		0			

PR03 - PLEASANTON Page: 7 of 21



Date: 28-Aug-2018

Time: 18:05 Page: 8

Income Category:

, , , , , , , , , , , , , , , , , , , ,	Owner	Renter	Total	Person
Extremely Low	0	0	0	175
Low Mod	0	0	0	46
Moderate	0	0	0	9
Non Low Moderate	0	0	0	0
Total	0	0	0	230
Percent Low/Mod				100.0%


# **Annual Accomplishments**

Years Accomplishment Narrative # Benefitting

2015

Axis Community Health constructed a new community health clinic that opened to patients in March 2016. During March through June 2016, the clinic served a limited number of clients as operations and staffing were ramping up. The new clinic doubles the capacity of Axis' current clinic service.

PR03 - PLEASANTON Page: 8 of 21



Date: 28-Aug-2018

Time: 18:05 Page: 9

**PGM Year:** 2017

Project: 0001 - Tri-Valley Haven Solar Panels Installation

**IDIS Activity:** 289 - Tri-Valley Haven Solar Panels Installation

Status: Open

3663 Pacific Ave Livermore, CA 94550-7062

Objective:

Create suitable living environments

Outcome:

Availability/accessibility

Matrix Code: Other Public Improvements Not Listed

National Objective: LMC

in 03A-03S (03Z)

**Initial Funding Date:** 02/15/2018

# **Description:**

Location:

Tri-Valley Haven will be purchasing the installation of solar panels on its facilities including its homeless shelter, domestic violence shelter, and administration building. Making the facilities more energy efficient will result in cost savings in operation costs for Tri-Valley Haven.

# **Financing**

	Fund Type	Grant Year	Grant	Funded Amount	Drawn In Program Year	Drawn Thru Program Year
CDBG	EN	2017	B17MC060050	\$140,438.00	\$0.00	\$0.00
Total	Total			\$140,438.00	\$0.00	\$0.00


# **Proposed Accomplishments**

Public Facilities: 1

#### **Actual Accomplishments**

Number assisted	(	Owner	Rent	Renter		Total		Person	
Number assisted:	Total	Hispanic	Total	Hispanic	Total	Hispanic	Total	Hispanic	
White:	0	0	0	0	0	0		0	
Black/African American:	0	0	0	0	0	0	0	0	
Asian:	0	0	0	0	0	0	0	0	
American Indian/Alaskan Native:	0	0	0	0	0	0	0	0	
Native Hawaiian/Other Pacific Islander:	0	0	0	0	0	0	0	0	
American Indian/Alaskan Native & White:	0	0	0	0	0	0	0	0	
Asian White:	0	0	0	0	0	0	0	0	
Black/African American & White:	0	0	0	0	0	0	0	0	
American Indian/Alaskan Native & Black/African American:	0	0	0	0	0	0	0	0	
Other multi-racial:	0	0	0	0	0	0	0	0	
Asian/Pacific Islander:	0	0	0	0	0	0	0	0	
Hispanic:	0	0	0	0	0	0	0	0	
Total:	0	0	0	0	0	0	0	0	
Female-headed Households:	0		0		0				

Page: 9 of 21 PR03 - PLEASANTON



Date: 28-Aug-2018 Time: 18:05

Page: 10

Income Category:

o ,	Owner	Renter	Total	Person
Extremely Low	0	0	0	0
Low Mod	0	0	0	0
Moderate	0	0	0	0
Non Low Moderate	0	0	0	0
Total	0	0	0	0


Percent Low/Mod

# **Annual Accomplishments**

Years	Accomplishment Narrative	# Benefitting
-------	--------------------------	---------------

The solar panels installation for Tri-Valley Haven is still underway. In FY 2017-2018, Tri-Valley Haven successfully selected a project manager who will oversee not just installation of the solar panels, but the general renovation of all 3 Tri-Valley Haven facilities: a homeless shelter, a domestic violence shelter, and administration building. In FY2017-2018, Tri-Valley Haven continued to provide shelter and services to clients: 113 women and 177 children at Shiloh (domestic violence shelter) and 40 adults and 32 children at the Sojourner homeless shelter.

PR03 - PLEASANTON Page: 10 of 21



Date: 28-Aug-2018

Time: 18:05 Page: 11

**PGM Year:** 2017

Project: 0002 - Hope Hospice Unified Communications Phone System

**IDIS Activity:** 290 - Hope Hospice Unified Communications Phone System

Status: Open

6377 Clark Ave Dublin, CA 94568-3025

Objective: Create suitable living environments

Outcome: Availability/accessibility

Other Public Improvements Not Listed Matrix Code:

in 03A-03S (03Z)

National Objective: LMC

**Initial Funding Date:** 02/15/2018

#### Description:

Location:

Hope Hospice will purchase and deploy a modern phone system that supports the delivery of excellent, responsive, HIPAA-compliant patient care.

The new HIPAA-compliant communications interface brings together current mobile technologies including video conferencing, instant messaging, mobile applications, and email to enable doctors and other clinicians to remotely treat patients by easily accessing medical history files via the internet and providing team support to field clinicians in real time at the patients' bedsides.

Telemedicine is especially applicable for hospice patients because they do not make medical office visits; and the new phone system will make virtual meetings possible to ensure that frail elderly and disabled patients and their families to get the care they need in a timely manner.

## Financing

	Fund Type	Grant Year	Grant	Funded Amount	Drawn In Program Year	Drawn Thru Program Year
CDBG	EN	2017	B17MC060050	\$15,000.00	\$15,000.00	\$15,000.00
Total	Total			\$15,000.00	\$15,000.00	\$15,000.00

## **Proposed Accomplishments**

Public Facilities: 1

# **Actual Accomplishments**

Number assisted:	(	Owner	Rent	Renter		Total		Person	
Number assisted.	Total	Hispanic	Total	Hispanic	Total	Hispanic	Total	Hispanic	
White:	0	0	0	0	0	0	162	21	
Black/African American:	0	0	0	0	0	0	0	0	
Asian:	0	0	0	0	0	0	24	0	
American Indian/Alaskan Native:	0	0	0	0	0	0	0	0	
Native Hawaiian/Other Pacific Islander:	0	0	0	0	0	0	1	0	
American Indian/Alaskan Native & White:	0	0	0	0	0	0	0	0	
Asian White:	0	0	0	0	0	0	0	0	
Black/African American & White:	0	0	0	0	0	0	0	0	
American Indian/Alaskan Native & Black/African American:	0	0	0	0	0	0	0	0	
Other multi-racial:	0	0	0	0	0	0	7	0	
Asian/Pacific Islander:	0	0	0	0	0	0	0	0	

Page: 11 of 21 PR03 - PLEASANTON



**PLEASANTON** 

Date: 28-Aug-2018 Time: 18:05

Page: 12

Hispanic:	0	0	0	0	0	0	0	0
Total:	0	0	0	0	0	0	194	21
Female-headed Households:	0		0		0			

Person

0

19

 Income Category:
 Owner
 Renter
 Total

 Extremely Low
 0
 0
 0

 Low Mod
 0
 0
 0

 Moderate
 0
 0
 0


Moderate 0 0 10 Non Low Moderate 0 0 0 165 Total 0 0 0 194 Percent Low/Mod 14.9%

**Annual Accomplishments** 

Years Accomplishment Narrative # Benefitting

The integrated phone system was installed throughout the agency and the staff was trained on how to use its various features. The desk phones are connected to the mobile phone system so that staff and field clinicians can answer calls remotely, obtain voicemail messages, check and respond to email, access company mobile applications, and other features. This gives us added flexibility and capability in responding timely to patient and family needs. Since the phone system installation, 30% of calls into the triage system have been eliminated which has reduced Hope Hospice's call center fees. 194 clients, including 155 seniors, benefited from the new phone system.

PRO3 - PLEASANTON Page: 12 of 21



Date: 28-Aug-2018

Time: 18:05 Page: 13

PGM Year: 2017

**Project:** 0003 - City of Pleasanton Axis Section 108 Loan Repayment

IDIS Activity: 291 - City of Pleasanton Axis Section 108 Loan Repayment (2017)

Status: Completed 6/30/2018 12:00:00 AM

Objective: Outcome:

Matrix Code: Planned Repayment of Section 108

National Objective:

Loan Principal (19F)

Initial Funding Date: 02/15/2018

# **Description:**

Location:

Planned repayment of the City of Pleasanton's annual contribution for a Section 108 Loan sponsored by the City in collaboration with the cities of Dublin and Livermore for construction of the Axis Community Health Clinic.

# **Financing**


	Fund Type	Grant Year	Grant	Funded Amount	Drawn In Program Year	Drawn Thru Program Year
CDBG	EN	2017	B17MC060050	\$20,062.00	\$20,062.00	\$20,062.00
Total	Total			\$20,062.00	\$20,062.00	\$20,062.00

# **Proposed Accomplishments**

# **Actual Accomplishments**

Number assisted		Owner	Ren	ter		Total	Person	
Number assisted:	Total	Hispanic	Total	Hispanic	Total	Hispanic	Total	Hispanic
White:					0	0		
Black/African American:					0	0		
Asian:					0	0		
American Indian/Alaskan Native:					0	0		
Native Hawaiian/Other Pacific Islander:					0	0		
American Indian/Alaskan Native & White:					0	0		
Asian White:					0	0		
Black/African American & White:					0	0		
American Indian/Alaskan Native & Black/African American:					0	0		
Other multi-racial:					0	0		
Asian/Pacific Islander:					0	0		
Hispanic:					0	0		
Total:	0	0	0	0	0	0	0	0
Female-headed Households:					0			

PRO3 - PLEASANTON Page: 13 of 21



Date: 28-Aug-2018 Time: 18:05


Page: 14

Income Category:	Owner	Renter	Total	Person
Extremely Low			0	
Low Mod			0	
Moderate			0	
Non Low Moderate			0	
Total	0	0	0	0
Percent Low/Mod				

# **Annual Accomplishments**

No data returned for this view. This might be because the applied filter excludes all data.

PR03 - PLEASANTON Page: 14 of 21



Date: 28-Aug-2018

Time: 18:05 Page: 15

PGM Year: 2017

**Project:** 0004 - Open Heart Kitchen - Senior Meal Programs

IDIS Activity: 292 - Open Heart Kitchen - Senior Meal Programs (2017)

Status: Open Objective: Create suitable living environments

Location: 1141 Catalina Drive #137 Livermore, CA 94550 Outcome: Availability/accessibility

Matrix Code: Other Public Services Not Listed in National Objective: LMC

05A-05Y, 03T (05Z)

Initial Funding Date: 02/15/2018

# **Description:**

Open Heart Kitchen will provide free hot meals to low income seniors participating in congregate meal programs located at Ridgeview Commons (affordable senior housing development) and the Senior Center.

# Financing

	Fund Type	Grant Year	Grant	Funded Amount	Drawn In Program Year	Drawn Thru Program Year
CDBG	EN	2017	B17MC060050	\$40,500.00	\$40,500.00	\$40,500.00
Total	Total			\$40,500.00	\$40,500.00	\$40,500.00


# **Proposed Accomplishments**

People (General): 1,065

# **Actual Accomplishments**

Al contrar and a single	(	Owner	Rent	er		Total	Person	
Number assisted:	Total	Hispanic	Total	Hispanic	Total	Hispanic	Total	Hispanic
White:	0	0	0	0	0	0	608	116
Black/African American:	0	0	0	0	0	0	6	0
Asian:	0	0	0	0	0	0	168	0
American Indian/Alaskan Native:	0	0	0	0	0	0	6	0
Native Hawaiian/Other Pacific Islander:	0	0	0	0	0	0	7	0
American Indian/Alaskan Native & White:	0	0	0	0	0	0	0	0
Asian White:	0	0	0	0	0	0	0	0
Black/African American & White:	0	0	0	0	0	0	0	0
American Indian/Alaskan Native & Black/African American:	0	0	0	0	0	0	0	0
Other multi-racial:	0	0	0	0	0	0	144	26
Asian/Pacific Islander:	0	0	0	0	0	0	0	0
Hispanic:	0	0	0	0	0	0	0	0
Total:	0	0	0	0	0	0	939	142
Female-headed Households:	0		0		0			

PRO3 - PLEASANTON Page: 15 of 21



Date: 28-Aug-2018

Time: 18:05 Page: 16

Income Category:


0 1	Owner	Renter	Total	Person
Extremely Low	0	0	0	468
Low Mod	0	0	0	471
Moderate	0	0	0	0
Non Low Moderate	0	0	0	0
Total	0	0	0	939
Percent Low/Mod				100.0%

# **Annual Accomplishments**

Years Accomplishment Narrative # Benefitting

Open Hearth Kitchen serves freshly prepared, nutritious meals to low-income senior residents (60+ years of age) at the Pleasanton Senior Center and Ridgeview Commons Senior Housing development. In FY2017-2018, a total f 939 seniors were served (778 seniors (62+) and 161 seniors (ages 60-1). 22,502 meals were served (12,494 at the Pleasanton Senior Center and 10,008 at Ridgeview Commons, a 200-unit affordable housing complex for seniors).

PR03 - PLEASANTON Page: 16 of 21



Date: 28-Aug-2018

Time: 18:05 Page: 17

PGM Year: 2017

**Project:** 0005 - City of Pleasanton - Administration

IDIS Activity: 293 - City of Pleasanton - Administration (2017)

Status: Open

Objective:

Outcome:

Matrix Code: General Program Administration (21A)

National Objective:

**Initial Funding Date:** 

02/14/2018

**Description:** 

General administration of the CDBG program.

# **Financing**

Location:

	Fund Type	Grant Year	Grant	Funded Amount	Drawn In Program Year	Drawn Thru Program Year
CDBG	EN	2017	B17MC060050	\$54,000.00	\$54,000.00	\$54,000.00
Total	Total			\$54,000.00	\$54,000.00	\$54,000.00

# **Proposed Accomplishments**

**Actual Accomplishments** 


White: Black/African American: Asian: American Indian/Alaskan Native: Native Hawaiian/Other Pacific Islander: American Indian/Alaskan Native & White: Asian White: Black/African American & White: American Indian/Alaskan Native & Black/African American: Other multi-racial: Asian/Pacific Islander:	Owner		Renter		Total		Person		
	Total	Hispanic	Total	Hispanic	Total	Hispanic	Total	Hispanic	
White:					0	0			
Black/African American:					0	0			
Asian:					0	0			
American Indian/Alaskan Native:					0	0			
Native Hawaiian/Other Pacific Islander:					0	0			
American Indian/Alaskan Native & White:					0	0			
Asian White:					0	0			
Black/African American & White:					0	0			
American Indian/Alaskan Native & Black/African American:					0	0			
Other multi-racial:					0	0			
Asian/Pacific Islander:					0	0			
Hispanic:					0	0			
Total:	0	0	0	0	0	0	0	0	
Female-headed Households:					0				

Female-headed Households:

Income Category:

Owner Renter Total Person

PR03 - PLEASANTON Page: 17 of 21



Date: 28-Aug-2018 Time: 18:05

Page: 18

 Extremely Low
 0

 Low Mod
 0

 Moderate
 0

 Non Low Moderate
 0

 Total
 0
 0
 0

 Percent Low/Mod
 0
 0
 0

# **Annual Accomplishments**

No data returned for this view. This might be because the applied filter excludes all data.

PRO3 - PLEASANTON Page: 18 of 21



Date: 28-Aug-2018

Time: 18:05 Page: 19

PGM Year: 2016

**Project:** 0002 - Axis Capital Project for Dental Services

IDIS Activity: 294 - Axis Capital Project for Dental Services

Status: Open

5925 W Las Positas Blvd Ste 100 Suite 100 Pleasanton, CA

94588-8537

Objective: Create suitable living environments

Outcome: Availability/accessibility

Matrix Code: Other Public Improvements Not Listed

in 03A-03S (03Z)

National Objective: LMC

Initial Funding Date: 02/21/2018

# **Description:**

Location:

Acquisition and pre-development costs for a facility which will provide affordable dental care for low-income or uninsured resident.

Funds are sought for pre-development soft costs, including architectural design and other sitelocation studies for project activities during FY 201617.

# Financing

	Fund Type	Grant Year	Grant	Funded Amount	Drawn In Program Year	Drawn Thru Program Year
CDBG	EN	2016	B16MC060050	\$100,000.00	\$0.00	\$0.00
Total	Total			\$100,000.00	\$0.00	\$0.00

# **Proposed Accomplishments**

Public Facilities: 1

## **Actual Accomplishments**

Alumbar anaistad	(	Owner	Rent	er		Total	Person	
Number assisted:	Total	Hispanic	Total	Hispanic	Total	Hispanic	Total	Hispanic
White:	0	0	0	0	0	0		0
Black/African American:	0	0	0	0	0	0	0	0
Asian:	0	0	0	0	0	0	0	0
American Indian/Alaskan Native:	0	0	0	0	0	0	0	0
Native Hawaiian/Other Pacific Islander:	0	0	0	0	0	0	0	0
American Indian/Alaskan Native & White:	0	0	0	0	0	0	0	0
Asian White:	0	0	0	0	0	0	0	0
Black/African American & White:	0	0	0	0	0	0	0	0
American Indian/Alaskan Native & Black/African American:	0	0	0	0	0	0	0	0
Other multi-racial:	0	0	0	0	0	0	0	0
Asian/Pacific Islander:	0	0	0	0	0	0	0	0
Hispanic:	0	0	0	0	0	0	0	0
Total:	0	0	0	0	0	0	0	0
Female-headed Households:	0		0		0			

PRO3 - PLEASANTON Page: 19 of 21



Date: 28-Aug-2018


Time: 18:05 Page: 20

income Category:				
moomo catogory.	Owner	Renter	Total	Person
Extremely Low	0	0	0	0
Low Mod	0	0	0	0
Moderate	0	0	0	0
Non Low Moderate	0	0	0	0
Total	0	0	0	0
Percent Low/Mod				

# **Annual Accomplishments**

No data returned for this view. This might be because the applied filter excludes all data.

PR03 - PLEASANTON Page: 20 of 21



Date: 28-Aug-2018

Time: 18:05 Page: 21

Total Funded Amount: \$1,541,999.25

Total Drawn Thru Program Year: \$336,817.43

Total Drawn In Program Year: \$129,562.00

PR03 - PLEASANTON Page: 21 of 21

# **IDIS REPORTS**

PR 26 – CDBG Financial Summary Report

CAPER 25



# Office of Community Planning and Development U.S. Department of Housing and Urban Development Integrated Disbursement and Information System PR26 - CDBG Financial Summary Report

TIME: PAGE:

DATE:

08-28-18 18:07

Program Year 2017 PLEASANTON , CA

PART I: SUMMARY OF CDBG RESOURCES	
01 UNEXPENDED CDBG FUNDS AT END OF PREVIOUS PROGRAM YEAR	0.00
02 ENTITLEMENT GRANT	284,763.00
03 SURPLUS URBAN RENEWAL	0.00
04 SECTION 108 GUARANTEED LOAN FUNDS	0.00
05 CURRENT YEAR PROGRAM INCOME	0.00
05a CURRENT YEAR SECTION 108 PROGRAM INCOME (FOR SI TYPE)	0.00
06 FUNDS RETURNED TO THE LINE-OF-CREDIT	0.00
06a FUNDS RETURNED TO THE LOCAL CDBG ACCOUNT	0.00
07 ADJUSTMENT TO COMPUTE TOTAL AVAILABLE	0.00
08 TOTAL AVAILABLE (SUM, LINES 01-07) PART II: SUMMARY OF CDBG EXPENDITURES	284,763.00
09 DISBURSEMENTS OTHER THAN SECTION 108 REPAYMENTS AND PLANNING/ADMINISTRATION	55,500.00
10 ADJUSTMENT TO COMPUTE TOTAL AMOUNT SUBJECT TO LOW/MOD BENEFIT	0.00
11 AMOUNT SUBJECT TO LOW/MOD BENEFIT (LINE 09 + LINE 10)	55,500.00
12 DISBURSED IN IDIS FOR PLANNING/ADMINISTRATION	54,000.00
13 DISBURSED IN IDIS FOR SECTION 108 REPAYMENTS	20,062.00
14 ADJUSTMENT TO COMPUTE TOTAL EXPENDITURES	0.00
15 TOTAL EXPENDITURES (SUM, LINES 11-14)	129,562.00
16 UNEXPENDED BALANCE (LINE 08 - LINE 15)	155,201.00
PART III: LOWMOD BENEFIT THIS REPORTING PERIOD	100,201.00
17 EXPENDED FOR LOW/MOD HOUSING IN SPECIAL AREAS	0.00
18 EXPENDED FOR LOW/MOD MULTI-UNIT HOUSING	0.00
19 DISBURSED FOR OTHER LOW/MOD ACTIVITIES	55,500.00
20 ADJUSTMENT TO COMPUTE TOTAL LOW/MOD CREDIT	0.00
21 TOTAL LOW/MOD CREDIT (SUM, LINES 17-20)	55,500.00
22 PERCENT LOW/MOD CREDIT (LINE 21/LINE 11)	100.00%
LOW/MOD BENEFIT FOR MULTI-YEAR CERTIFICATIONS	
23 PROGRAM YEARS(PY) COVERED IN CERTIFICATION	PY: PY: PY:
24 CUMULATIVE NET EXPENDITURES SUBJECT TO LOW/MOD BENEFIT CALCULATION	0.00
25 CUMULATIVE EXPENDITURES BENEFITING LOW/MOD PERSONS	0.00
26 PERCENT BENEFIT TO LOW/MOD PERSONS (LINE 25/LINE 24)	0.00%
PART IV: PUBLIC SERVICE (PS) CAP CALCULATIONS	
27 DISBURSED IN IDIS FOR PUBLIC SERVICES	40,500.00
28 PS UNLIQUIDATED OBLIGATIONS AT END OF CURRENT PROGRAM YEAR	0.00
29 PS UNLIQUIDATED OBLIGATIONS AT END OF PREVIOUS PROGRAM YEAR	0.00
30 ADJUSTMENT TO COMPUTE TOTAL PS OBLIGATIONS	0.00
31 TOTAL PS OBLIGATIONS (LINE 27 + LINE 28 - LINE 29 + LINE 30)	40,500.00
32 ENTITLEMENT GRANT	284,763.00
33 PRIOR YEAR PROGRAM INCOME	0.00
34 ADJUSTMENT TO COMPUTE TOTAL SUBJECT TO PS CAP	0.00
35 TOTAL SUBJECT TO PS CAP (SUM, LINES 32-34)	284,763.00
36 PERCENT FUNDS OBLIGATED FOR PS ACTIVITIES (LINE 31/LINE 35)	14.22%
PART V: PLANNING AND ADMINISTRATION (PA) CAP	
37 DISBURSED IN IDIS FOR PLANNING/ADMINISTRATION	54,000.00
38 PA UNLIQUIDATED OBLIGATIONS AT END OF CURRENT PROGRAM YEAR	0.00
39 PA UNLIQUIDATED OBLIGATIONS AT END OF PREVIOUS PROGRAM YEAR	0.00
40 ADJUSTMENT TO COMPUTE TOTAL PA OBLIGATIONS	0.00
41 TOTAL PA OBLIGATIONS (LINE 37 + LINE 38 - LINE 39 +LINE 40)	54,000.00
42 ENTITLEMENT GRANT	284,763.00
43 CURRENT YEAR PROGRAM INCOME	0.00
44 ADJUSTMENT TO COMPUTE TOTAL SUBJECT TO PA CAP	0.00
45 TOTAL SUBJECT TO PA CAP (SUM, LINES 42-44)	284,763.00
46 PERCENT FUNDS OBLIGATED FOR PA ACTIVITIES (LINE 41/LINE 45)	18.96%



# Office of Community Planning and Development U.S. Department of Housing and Urban Development Integrated Disbursement and Information System

DATE:

TIME:

PAGE:

08-28-18 18:07

PR26 - CDBG Financial Summary Report

Program Year 2017 PLEASANTON , CA

# LINE 17 DETAIL: ACTIVITIES TO CONSIDER IN DETERMINING THE AMOUNT TO ENTER ON LINE 17

Report returned no data.

# LINE 18 DETAIL: ACTIVITIES TO CONSIDER IN DETERMINING THE AMOUNT TO ENTER ON LINE 18

Report returned no data.

# LINE 19 DETAIL: ACTIVITIES INCLUDED IN THE COMPUTATION OF LINE 19

Plan Year	IDIS Project	IDIS Activity	Voucher Number	Activity Name	Matrix Code	National Objective	Drawn Amount
2017	2	290	6126140	Hope Hospice Unified Communications Phone System	03Z	LMC	\$15,000.00
					03Z	Matrix Code	\$15,000.00
2017	4	292	6126140	Open Heart Kitchen - Senior Meal Programs (2017)	05Z	LMC	\$25,028.97
2017	4	292	6178404	Open Heart Kitchen - Senior Meal Programs (2017)	05Z	LMC _	\$15,471.03
					05Z	Matrix Code	\$40,500.00
Total							\$55,500.00

# LINE 27 DETAIL: ACTIVITIES INCLUDED IN THE COMPUTATION OF LINE 27

Plan Year	IDIS Project	IDIS Activity	Voucher Number	Activity Name	Matrix Code	National Objective	Drawn Amount
2017	4	292	6126140	Open Heart Kitchen - Senior Meal Programs (2017)	05Z	LMC	\$25,028.97
2017	4	292	6178404	Open Heart Kitchen - Senior Meal Programs (2017)	05Z	LMC	\$15,471.03
					05Z	Matrix Code	\$40,500.00
Total						_	\$40,500.00

# LINE 37 DETAIL: ACTIVITIES INCLUDED IN THE COMPUTATION OF LINE 37

Plan Year	IDIS Project	IDIS Activity	Voucher Number	Activity Name	Matrix Code	National Objective	Drawn Amount
2017	5	293	6126152	City of Pleasanton - Administration (2017)	21A		\$36,420.96
2017	5	293	6178404	City of Pleasanton - Administration (2017)	21A		\$17,579.04
					21A	Matrix Code	\$54,000.00
Total						_	\$54,000.00

# **IDIS REPORTS**

PR 26 – Activity Summary

CAPER 26

# PR26 - Activity Summary by Selected Grant

Date Generated: 08/28/2018 Grantee: PLEASANTON Grant Year: 2017

					То	tal Grant Amo	unt for 2017	Grant year = \$	284,763.00				
State	Grantee	Grant	Grant	Activity	Matrix	National	IDIS	Activity	Amount Funded	Amount Drawn	% of CDBG Drawn	Total CDBG Funded	Total CDBG Drawn
	Name	Year	Number	Group	Code	Objective	Activity	Status	From Selected Grant	From Selected Grant	From Selected	Amount	Amount
			1								Grant/Grant	(All Years All Sources)	(All Years All Sources)
CA	PLEASANTON	2017	B17MC060050	Administrative And Planning	21A		293	Open	\$54,000.00	\$54,000.00		\$54,000.00	\$54,000.00
				Administrative And Planning					\$54,000.00	\$54,000.00	18.96%	\$54,000.00	\$54,000.00
CA	PLEASANTON	2017	B17MC060050	Public Improvements	03Z	LMC	289	Open	\$140,438.00	\$0.00		\$140,438.00	\$0.00
CA	PLEASANTON	2017	B17MC060050	Public Improvements	03Z	LMC	290	Open	\$15,000.00	\$15,000.00		\$15,000.00	\$15,000.00
				Public Improvements					\$155,438.00	\$15,000.00	5.27%	\$155,438.00	\$15,000.00
CA	PLEASANTON	2017	B17MC060050	Public Services	05Z	LMC	292	Open	\$40,500.00	\$40,500.00		\$40,500.00	\$40,500.00
				Public Services					\$40,500.00	\$40,500.00	14.22%	\$40,500.00	\$40,500.00
CA	PLEASANTON	2017	B17MC060050	Repayments Of Section 108 Loans	19F		291	Completed	\$20,062.00	\$20,062.00		\$20,062.00	\$20,062.00
				Repayments Of Section 108 Loans					\$20,062.00	\$20,062.00	7.05%	\$20,062.00	\$20,062.00
				Total 2017				\$270,000.00	\$129,562.00	45.50%	\$270,000.00	\$129,562.00	
				Grand Total					\$270,000.00	\$129,562.00	45.50%	\$270,000.00	\$129,562.00